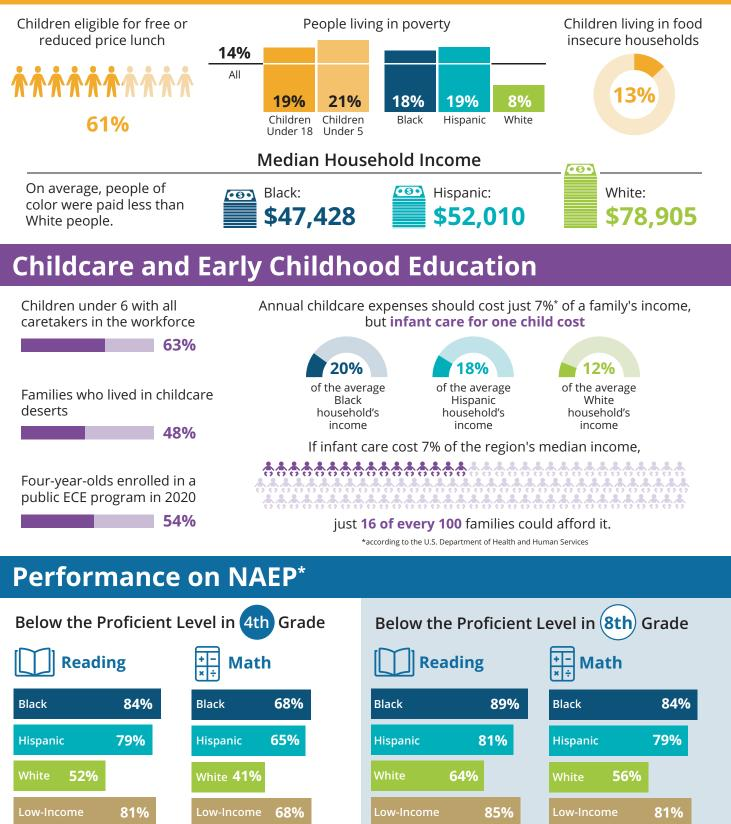
#### Economic Vitality and Education in the South (EVES) The South's Pre-Pandemic Position Texas, 2019



# **Poverty and Food Insecurity**

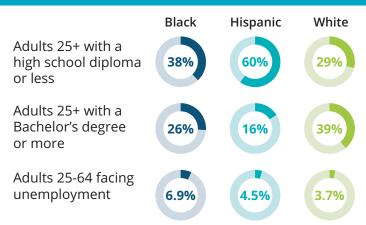


\*National Assessment of Educational Progress

### Economic Vitality and Education in the South (EVES) The South's Pre-Pandemic Position Texas, 2019



## Attainment and the Workforce

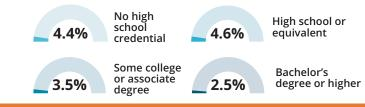


Adults 25-64 with **higher attainment** have a higher employment-to-population ratio — they are more likely to be in the labor force.

No high school credential	62%
High school or equivalent	70%
Some college or associate degree	76%
Bachelor's degree or higher	849

#### Adults 25+ with lower attainment earn less. No high school \$25,282 credential High school or \$31.234 equivalent Some college or \$38,121 associate degree Bachelor's \$56.853 degree Graduate or \$72,195 professional degree Adults 25+ living in poverty No high High school or school equivalent 23% 14% credential Some college Bachelor's or associate degree or higher 9% 4% degree

#### Adults 25-64 facing unemployment



# 2017-2018 School Discipline

Students who were suspended, by race:		School enrollments in the school year:		
in-school suspension	out-of-school suspension	TTTTTT 13% were Black	<b>TTTTTTTTTTTTTT</b> 53% were Hispanic	28% were White
15% Black	10%	Of those who were <b>referred to law enforcement</b> ,		
		<b>ŤŤŤŤŤŤŤŤ</b> 20%	ᢜᢜᢜᢜᢜᢜᢜᢜᢜᢜᢜ 62%	15%
8% Hispani	c <b>4%</b>	were Black	were Hispanic ho had a <b>school-related a</b>	were White
		<b>ᢜᢜᢜᢜᢜᢜᢜᢜᢜᢜᢜᢜᢜᢜᢜᢜᢜᢜᢜᢜᢜᢜᢜ</b> ᢜᢜᢜᢜᢜ		
7% White	2%	<b>21%</b> were Black	<b>63%</b> were Hispanic	<b>13%</b> were White
The SEE Begien includes AL		MD MS MO NC OV SC		

The SEF Region includes AL, AR, DE, FL, GA, KY, LA, MD, MS, MO, NC, OK, SC, TN, TX, VA, WV ©Southern Education Foundation, 2022 southerneducation.org