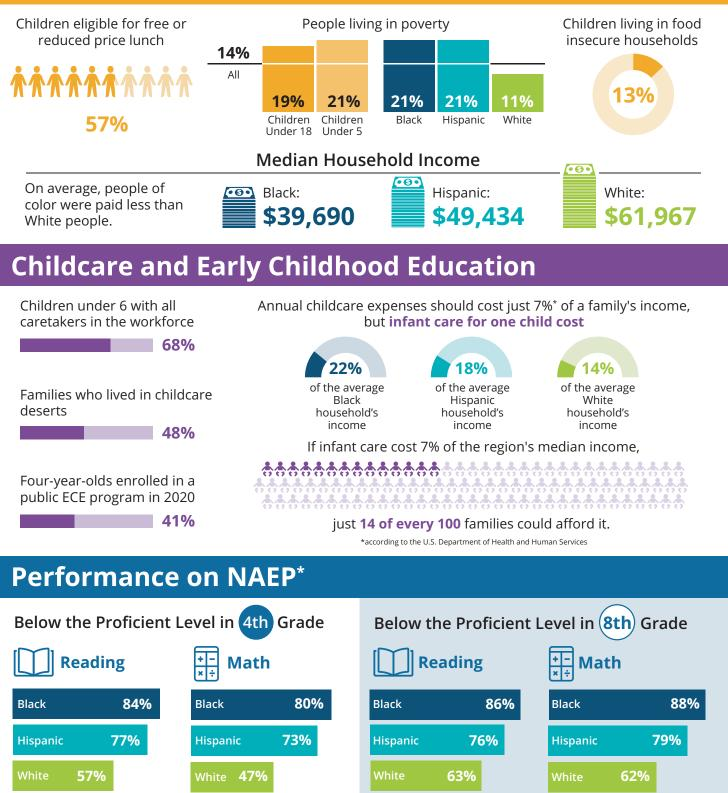
## Economic Vitality and Education in the South (EVES) The South's Pre-Pandemic Position The SEF Region, 2019



## **Poverty and Food Insecurity**



\*National Assessment of Educational Progress

Low-Income

79%

Low-Income

77%

Low-Income

81%

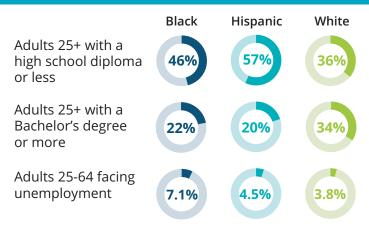
Low-Income

82%

## Economic Vitality and Education in the South (EVES) The South's Pre-Pandemic Position The SEF Region, 2019



## Attainment and the Workforce



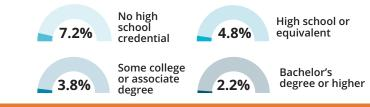
Adults 25-64 with **higher attainment** have a higher employment-to-population ratio — they are more likely to be in the labor force.

No high school credential	51%		
High school or equivalent		67%	
Some college or associate degree		7	5%
Bachelor's degree or higher			849

#### Adults 25+ with lower attainment earn less.

No high school <b>\$24,6</b> credential	631						
High school or equivalent	30,845						
Some college or associate degree	\$35,518						
Bachelor's degree		\$50,711					
Graduate or professional degree		\$62,425					
Adults 25+ living in poverty							
27% No higl school creden	A 40/	High sch equivale					
10% Some c or asso degree	ciate 404	Bachelo degree	or's or higher				

#### Adults 25-64 facing unemployment



# 2017-2018 School Discipline

Students who were suspended, by race:		School enrollments in the school year:				
in-school suspension		out-of-school suspension	<b>XXXXXXXX</b> 23% were Black	<b>TTTTTTTTT</b> <b>26%</b> were Hispanic	<b>MANANANANAN</b> 44% were White	<b></b>
13%	Black	14%	Of those who were <b>referred to law enforcement</b> ,			
			<b>፟፟፟፟፟፟፟፟ዀ፟ዀ፟ዀ፟ዀ፟ዀ፟ዀ፟ዀ፞ዀ፞ዀ፞ዀ፞ዀ፞ዀ፞ዀ፞ዀ፞ዀ፞ዀ</b>			
7%	Hispanic	4%	35% were Blac	<b>24%</b> k were Hisp		
			Of the students who had a <b>school-related arrest</b> ,			
6%	White	4%	<b>*************************************</b>	-	1% 26% Hispanic were Whi	

%

The SEF Region includes AL, AR, DE, FL, GA, KY, LA, MD, MS, MO, NC, OK, SC, TN, TX, VA, WV ©Southern Education Foundation, 2022

southerneducation.org